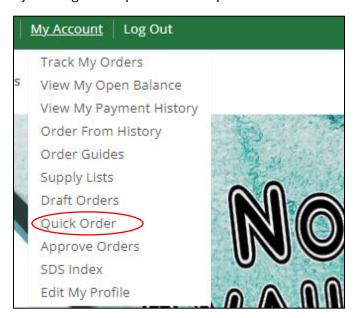
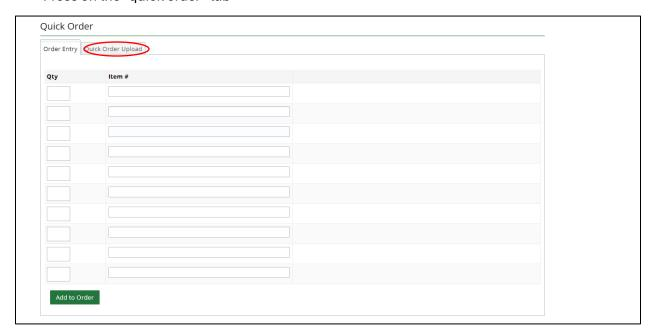


Opticon Order Entry

You will still use the power scan tool to download the file to your computer. Once you go to shop.mcaneny.biz and log in at the top left you will see a "My Account" tab. Press on the tab and you will get the options like the picture below.




Press on the "quick order" tab

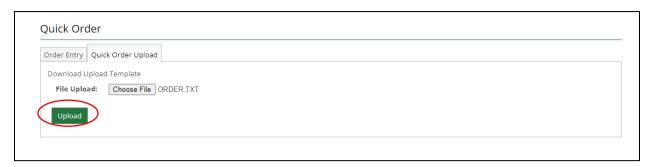


Then press on the quick order upload tab

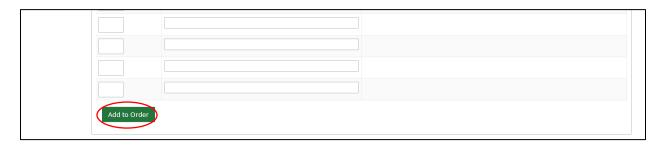




Then press on choose file, then choose the file from your McAneny Orders shortcut.



Then press the "Upload" Button



Then go to the bottom of the page and press "Add to Order"



Then at the bottom of the page press "Add to Current Order"





Then press on your cart



Then make sure your order has all the desired items then at the bottom of the page press "Proceed with Checkout"